## LILANZ利郎

#### China Lilang Limited 中國利郎有限公司

#### Stock Code: 1234

(Incorporated in the Cayman Islands with limited liability)



#### **2011 Annual Results** March 2012

#### Disclaimer

The information contained in this presentation is intended solely for your personal reference. Such information is subject to change without notice, its accuracy is not guaranteed and it may not contain all material information concerning China Lilang Limited (the "Company"). The Company makes no representation regarding, and assumes no responsibility or liability for, the accuracy or completeness of, or any errors or omissions in, any information contained herein.

In addition, the information contains projections and forward-looking statements that reflect the Company's current views with respect to future events and financial performance. These views are based on current assumptions which are subject to various risks and which may change over time. No assurance can be given that future events will occur, that projections will be achieved, or that the Company's assumptions are correct. It is not the intention to provide, and you may not rely on this presentation as providing, a complete or comprehensive analysis of the Company's financial or trading position or prospects.

This presentation does not constitute an offer or invitation to purchase or subscribe for any securities or financial instruments or to provide any investment service or investment advice, and no part of it shall form the basis of or be relied upon in connection with any contract, commitment or investment decision in relation thereto.



# 1. Financial Highlights

# 2. Business and Operational Review

3. Prospects and Strategies

4.Open Forum

### **Results Highlights**

Turnover rose by 31.9% yearon-year to RMB2,708.0 million. Sub-brand "L2" reached RMB129.0 million in turnover, and contributed 4.8% to the Group's total turnover Profit attributable to equity shareholders increased by 48.8% to RMB 623.1million. Earnings per share is RMB51.90 cents, up by 48.8% year-onyear

Sub-brand "L2" recorded a profit after tax of RMB1.7 million



Net profit margin improved to 23.0%

The Board of directors declared a final dividend of HK19 cents per share and a special final dividend of HK6 cents per share

Core brand "LILANZ" had 3,032 retail stores while sub-brand "L2" had 236 retail stores as at the end of 2011

We aim to strengthen our position as one of the leading business casual menswear enterprises in the PRC



China Lilang Limited 中國利郎有限公司

# 1.Financial Highlights



## Financial Highlights

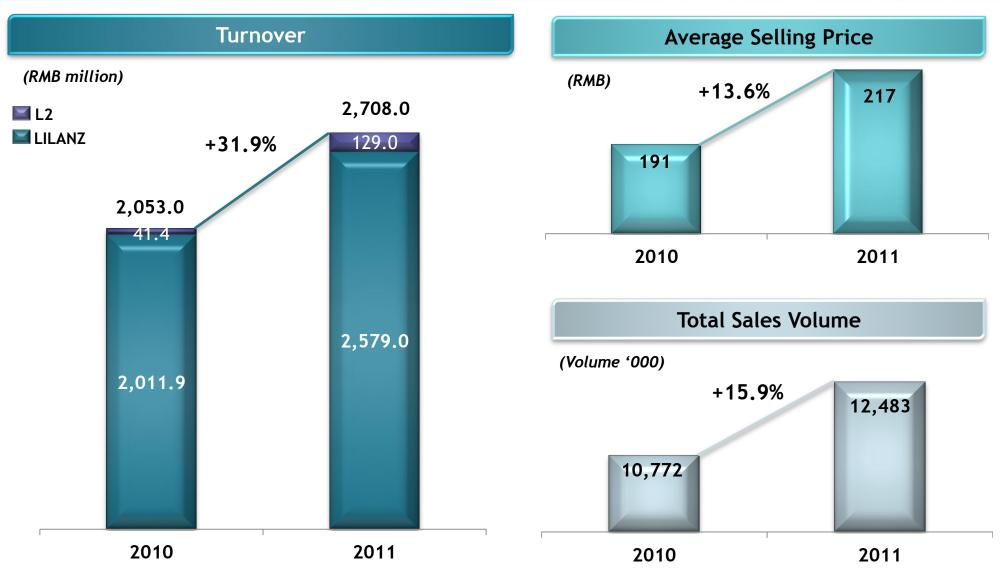
LILANZ利郎

China Lilang Limited 中國利郎有限公司

	For the year ended 31 December		
	2011	2010	Change
Turnover (RMB million)	2,708.0	2,053.0	31.9%
Gross profit (RMB million)	1,055.5	778.0	35.7%
Profit from operations (RMB million)	703.7	479.6	46.7%
Profit attributable to equity shareholders (RMB million)	623.1	418.7	48.8%
Basic EPS (RMB cents)	51.90	34.89	48.8%
Dividend per share			
Includes: Final dividend per share (HK cents)	19.0	12.0 (RMB cents)	appro. 28.3%
Special final dividend per share (HK cents)	6.0	N/A	N/A
Interim dividend per share (HK cents)	11.0	5.0 (RMB cents)	appro. 78.3%
Special interim dividend per share (HK cents)	5.0	N/A	N/A
Profitability ratios			
Gross margin (%)	39.0	37.9	+1.1p.p.
Operating margin (%)	26.0	23.4	+2.6p.p.
Net margin (%)	23.0	20.4	+2.6p.p.
Effective tax rate (%)	17.2	14.2	+3.0p.p.
Advertising and promotional expenses (as percentage of turnover) (%)	8.2	8.8	-0.6p.p.

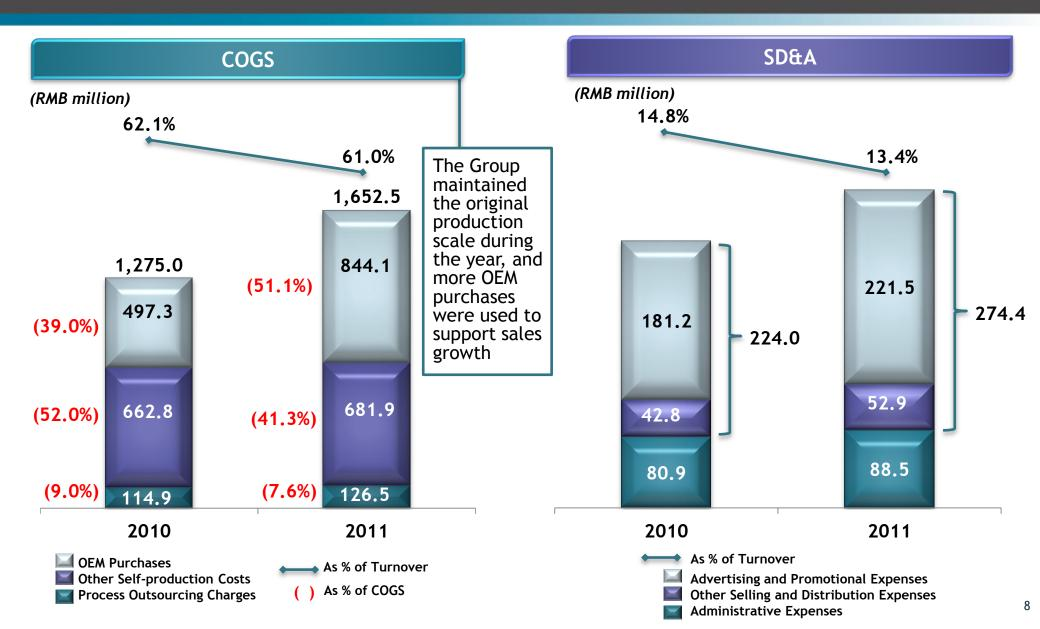
### **Robust Turnover Growth**

LILANZ利郎 China Lilang Limited 中國利郎有限公司



#### Effective control over Cost of Sales, and SD&A

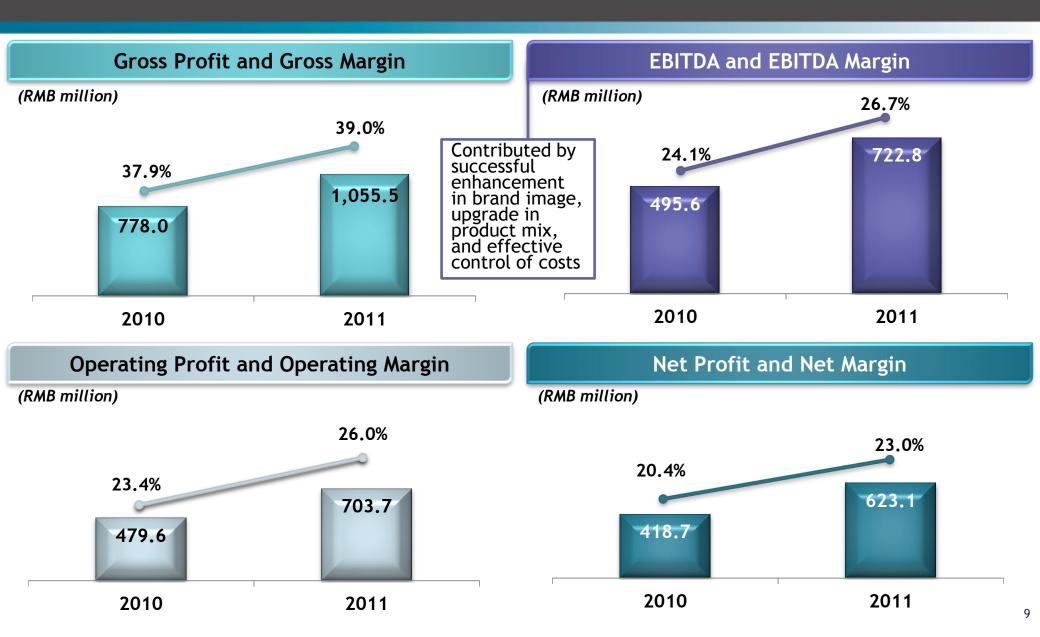
LILANZ利郎 China Lilang Limited 中國利郎有限公司



### **Profit and Margins**

LILANZ利郎

China Lilang Limited 中國利郎有限公司



### Well Managed Working Capital Cycle

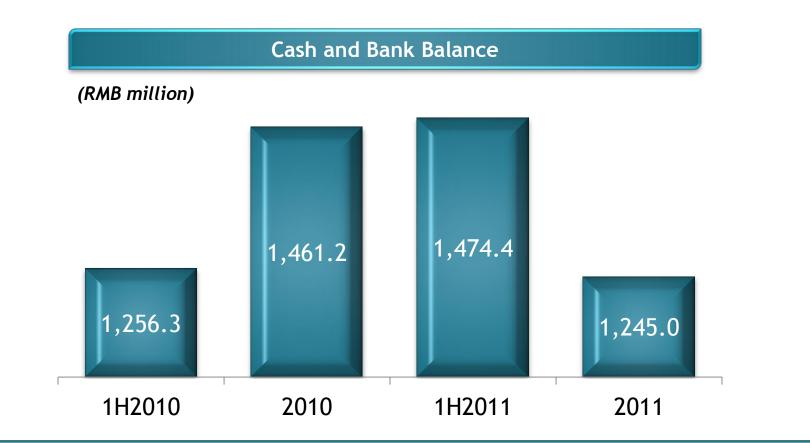
	As at		
	31 Dec 2011	31 Dec 2010	30 June 2011
Average Inventory Turnover Days <sup>(1)</sup>	45	47	49
Average Trade and Bills Receivables Turnover Days <sup>(2)</sup>	63	65	70
Average Trade and Bills Payables Turnover Days <sup>(3)</sup>	65	86	96
Average Net Trade Working Capital Turnover Days	43	26	23

Average trade and bills payables turnover days reduced by 21 days to obtain more favourable prices from suppliers for the 2012 spring/summer collections.

- (1) Calculated as average of beginning and ending inventory balance divided by cost of sales and multiplied by 365 days
- (2) Calculated as average of beginning and ending trade and bills receivables balance divided by revenue (include valueadded tax) and multiplied by 365 days
- (3) Calculated as average of beginning and ending trade and bills payables balance divided by costs of sales and multiplied by 365 days

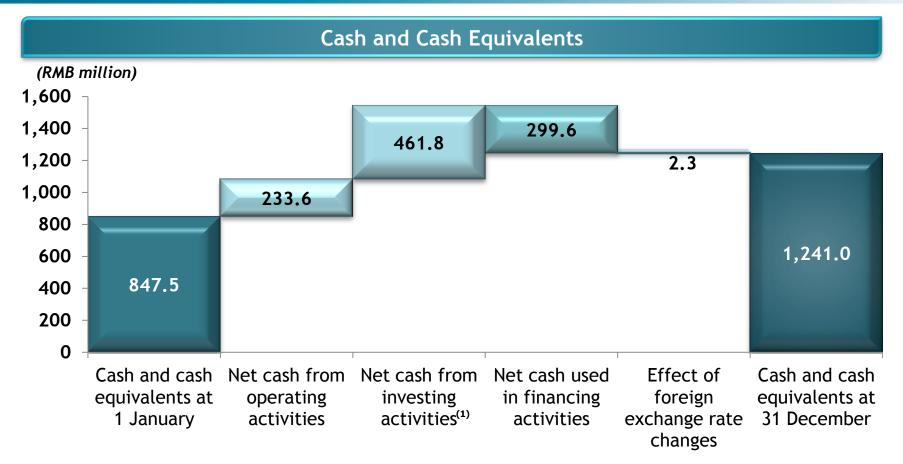
## **Strong Cash Position**





- Cash and bank balance includes time deposits with maturity over 3 months and pledged bank deposits
- The Group does not have any interesting-bearing debt

#### **Cash Flow Statement**



(1) Included net withdrawal of time deposits with maturity over 3 months

Trade and bills payables balance decreased by RMB154.2 million as the Group reduced the use of bills, which have longer repayment terms, to pay suppliers for the 2012 spring/summer collection, in order to obtain more favourable prices from suppliers.



China Lilang Limited 中國利郎有限公司

# 2.Business and Operational Review



# **Brand Marketing and Promotion**

#### **LILANZ 利郎** China Lilang Limited 中國利郎有限公司

# Emphasis on retail stores as the core avenue for enhancing brand image

- Continued to offer renovation subsidies to newly opened stores
- Further upgrade to the first batch of renovated stores in 2011 to improve the display spacing



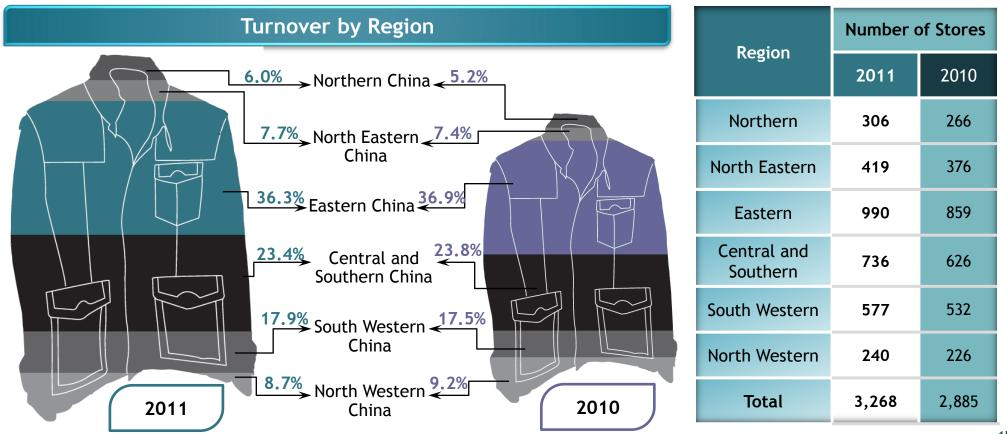


#### Targeted Promotional Activities

- In March 2011, "LILANZ" and "L2" participated in the China Fashion Week in Beijing together for the first time ever, where the Group officially introduced "L2" as a sub-brand under China Lilang
- In November 2011, "LILANZ" participated in the Beijing Fashion Week, and held its product release fashion show at "Qi Jiu Guan" of D-PARK Beijing Club
- Advertised on CCTV, magazines, online, and large billboard advertising display at the Shanghai Hongqiao airport
- Promoted the brand via large billboard advertising displays at the Bangkok airport in Thailand and in Ginza, the shopping district of Tokyo, Japan targeting outbound-travelling consumers with high spending power
- Regional promotion programs including new shop opening events, advertisements on roadside billboard and regional TV channel
- For the sub-brand "L2", promotional strategies focused on advertising in magazines and on the internet to reach its target market of young consumers

## Nationwide Distribution Network

- There were 3,032 "LILANZ" stores and 236 "L2" stores as of 31 December 2011
- "LILANZ" added 227 new stores, total retail area amounted to 326,000m<sup>2</sup>, an increase of 9% since year end of 2010
- "L2" added 156 new stores, total retail area amounted to 25,300m<sup>2</sup>



### Sales Channel Management

#### LILANZ利郎 China Lilang Limited 中國利郎有限公司

#### Improved retail management

- Since late 2009, the Group has embarked on developing software systems with a plan to connect the sales and inventory records of all retail outlets on-line by the end of 2012
- As at the end of 2011, about 1,000 "LILANZ" stores has been connected online
- All "L2" stores are connected online
- Assisted distributors to revise and adopt a horizontal management structure and to strengthen management of sub-distributors
- Provided training to distributors to improve retail data analysis



#### Expanded store network to strategic locations

- Opened 21 mega stores with areas between 300m<sup>2</sup> to 500m<sup>2</sup> during 2011
- 6 mega stores were located in provincial capitals including Shanghai, Kunming, Wuhan and Zhengzhou and 6 were located in prefecture-level cities in Hebei, Hubei and Hunan
- Online sales platform for the "LILANZ" brand was launched during the year

### **Product Design and Development**

#### LILANZ利郎 China Lilang Limited 中國利郎有限公司

#### Strong product design and development capability

- Continued to design fashionable, individualised and creative styles which attract consumers and add value to the products
- Expert teams to collaborate with suppliers on fabric and product development
- The design and product development team for "LILANZ" is located in Jinjiang with 100 people
- The product design and development team for "L2" is located in Shanghai with 35 members
- Both teams are headed by "Golden Award-China's Most Honorable Designer" winners



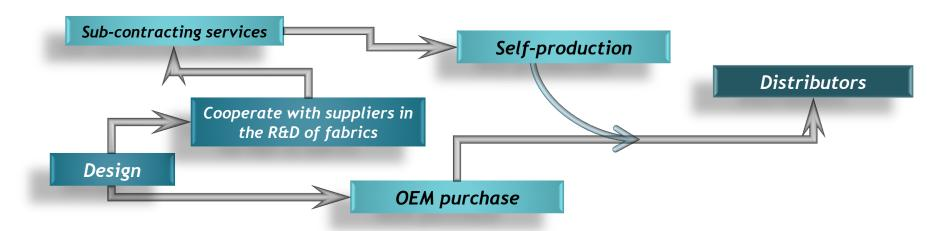
# Production and Supply Chain

#### Cost and Quality Control

- Worked within the existing production scale and balanced the proportion of self-production, OEM purchases and process outsourcing arrangement to achieve optimal quality and cost efficiency
- Strengthened quality control and production scheduling by reducing average number of suppliers to an optimal level of 3 to 5 per product category
- Expanded the "Toyota Production System" to 4 production lines and improved efficiency and quality control

#### **Product Innovation**

- Collaborated with suppliers in the R&D of unique quality fabrics to increase the Group's products innovation, enlarge product differentiation, as well as control costs and enhance product quality
- Worked with OEM suppliers on product development to expand product range to meet market demand
- Improved the materials used in pant products boosting sales up by 51.4% to RMB476.2 million
- Successfully developed more footwear products driving sales of accessories up by 69.2% to RMB116.5 million





China Lilang Limited 中國利郎有限公司

### 3.Prospects and Strategies

### **Prospects and Strategies**

#### **Brand Management**

- To introduce next generation "LILANZ" store image to further enhance brand image
- More advertising and promotion supports such as road side billboard and TV advertising to support regional expansion

#### Products

- Persist in the individualised and fashionable style in product design
- Continue to upgrade the fabrics used to produce high value-added products
- Continue to diversify product range



#### **Production and Supply Chain**

- Continue to partner with sizable and quality suppliers to improve cost control and product quality
- Continue to collaborate with fabric producers to develop innovative and premium quality fabrics


#### **Sales Network**

- Plan to open 250 to 300 "LILANZ" stores and about 150 "L2" stores in 2012
- Open two "LILANZ" self-operated flagship stores, and 10-20 mega stores targeted at major cities in 2012
- Acquired a 679m<sup>2</sup> store at the Wanda Plaza in Xian City as one of the self-operated flagship store, scheduled to open in 2H2012
- Target to complete connecting all retail outlets online in 2012



China Lilang Limited 中國利郎有限公司

# 4.0pen Forum



#### **Appendix - Sales Fairs**

LILANZ利郎	Order amount	Delivery of order started in
2011 Fall	<b>1</b> 28%	June 2011
2011 Winter	<b>1</b> 34%	August 2011
2012 Spring and Summer	<b>1</b> 28.5%	January 2012

2	Order amount	Delivery of order started in
2011 Autumn and Winter	135%	June and August 2011
2012 Spring and Summer	100%	January 2012